

"Summer Holidays: where the days are long, the sun shines bright, and memories are made to last a lifetime."

Dear Parents!

Warm Greetings!

Summer break is a much-anticipated time of the year. It's a season filled with endless possibilities, whether it's soaking up the sun on sandy beaches, embarking on exciting adventures, or simply enjoying quality time with loved ones.

With freedom comes responsibility, and in this spirit, we have curated a plethora of activities to captivate young minds and harness their boundless energies. The meticulously curated activities align seamlessly with the transformative principles of NEP 2020, embracing diverse domains, fostering competencies, and achieving multifaceted learning objectives. As the sun dances merrily overhead, let us guide our children in navigating this landscape of exploration, encouraging them to embrace their academic tasks with enthusiasm while delving deep into the wellspring of their creativity.

- Each student is expected to undertake all the activities assigned in the holiday homework.
- PLEASE NOTE: Periodic Assessment will include grading from the Holiday Homework for scholastic and co scholastic activities.
- All the activities and the use of internet for doing the activities to be done strictly under the supervision of parents.



Sr.No	SUBJECT		
1.	ENGLISH	4th July, 2025	
2.	HINDI	5th July, 2025	
3.	MATHS	8th July, 2025	
4. EVS		9th July, 2025	

Practice sheets of English) Hindi) Maths and EVS will be done in the respective subjects' notebooks.

Students are requested to complete the activities and submit to their class teacher as per the dates mentioned.



English (Integrated with Art)

1. Read and Reflect:

Read the lesson 'Turning the Tide' and write a reflection (100-150 words) on how the article has inspired you to think about the impact of human activities on marine life and what actions you can take to help protect our oceans. The reflection is to be written in English notebooks.

2. Creative Project:

Create a hand puppet of an Olive Ridley turtle using a glove. Students will present their puppets on the assigned dates, acting as ventriloquists to advocate for environmental change.

(Ventriloquist- a person who can make their voice appear to come from somewhere else, typically a dummy_of a person or animal)

https://youtu.be/bTMJwZNMXJ0?si=nPtbp099iZx01KXn

Learning Outcome:

Students will be able to critically reflect on the impact of human activities on marine life and enhance their creativity and presentation skills.

HINDI (Integrated with ART)

भारत एक अनोखा रा है, िजसका नमा'ण व वध भाषा, सं कृ त, धम' तथा सां कृ तक वकास के समृ5 इ तहास @ारा एकता के सू7 म बँध कर 5आ है। इसी कार केरल भगवान परशुराम जी @ारा

न मत दि ण भारत म मौज5 मालाबार तट का एक खूबसूरत रा य है। केरल रा य को देवता का भू म के नाम से भी जाना जाता है। केरल म ऐसे कई भ मंदर ह, जहाँ पय टका का भीड़ हर साल लाखा म जुड़ती है।

गतवध

छा 7 पाठ 4 'वि लका' के आधार पर केरल **ट्राव्य सहरा**श्वासी या 7ा करगे।


Hattps://youtu.be/0-c52Qlfiow


छा7 अपनी हद अ?यास पुि तका म केरल रा य के स5 दाश' नक Rला का सूची बनाएँगे तथा उनम से क ह पाँच Rला के च7 चपकाकर जानकारी तुत करगे।

ह तकला कौशल पाठ के आधार पर केरल महोने वाली नौका दौड़ को क ा मदशा'ने के लए काड'बोड' का सहायता से छा७ नौका बनाएँगे और उसे सि त करगे।

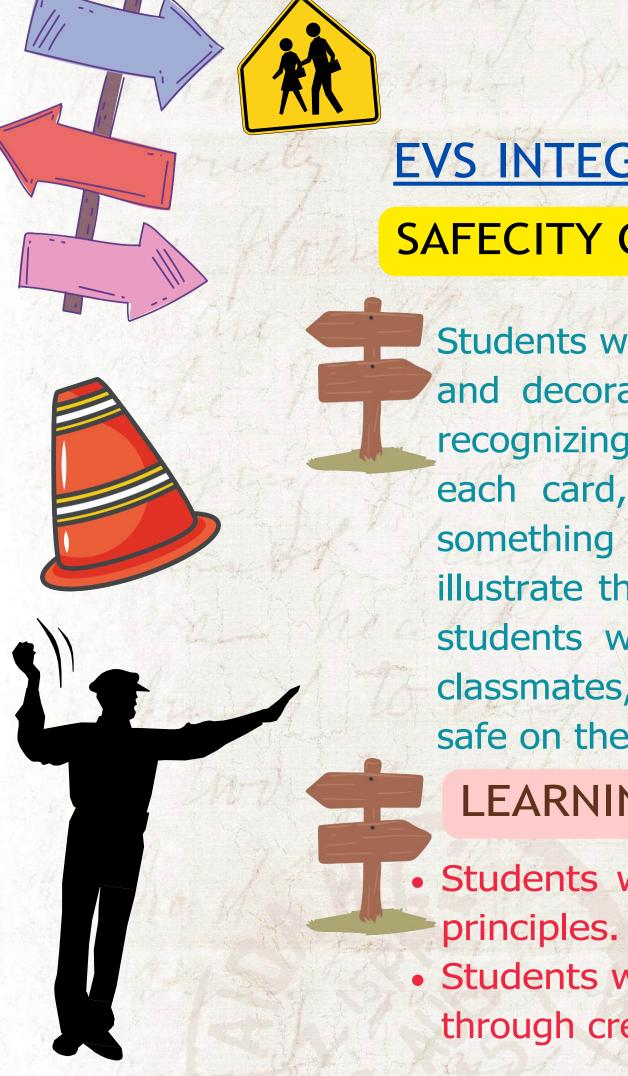
CLICK HERE Jul

- छा७ केरल का आभासी सैर का आनंद ले सक गे।
- छा७ वहाँ का संकृत एव ाचीन मदरा क वषयम जानकारी ा त करनेमस महागे।
- छा7ा म 'एक भारत े भारत' का भावना को जागृत करने मस महो सकग।





HTTPS://YOUTU.BE/\\W8N1UC\Q4?SI=WXTNKP7QRFC23YS1



EVS INTEGRATED WITH LIFE SKILLS & ART

SAFECITY CARDS: BUILDING SAFETY AWARENESS

Students will create 5 flashcards using thick paper sized 15cm X 22cm and decorate them creatively to cover road safety topics such as recognizing road signs, staying calm while driving etc. On one side of each card, students will depict a situation where someone does something wrong related to road safety. On the other side, they will illustrate the correct action for that situation. During a class session, students will enact a role play, explaining each flashcard to their classmates, discussing the scenarios and sharing tips on how to stay safe on the road.

LEARNING OUTCOMES

- Students will have improved knowledge and application of road safety principles.
- Students will have enhanced critical thinking and problem-solving abilities through creating and discussing road safety flashcards with peers.



(Integrated with English and Art)



Warli Painting is a tribal art made by the people of Maharashtra. It is known for its geometric shapes and symmetric patterns. Students will create their own Warli-inspired geometric design incorporating shapes, repetitive patterns, and themes from daily life. Students will paste the Warli Art and write a reflection on the connections they found between Warli Art and Mathematics in their Maths notebooks.

Learning Outcome: This activity engages students in both artistic expression and mathematical reasoning, fostering creativity while reinforcing geometric concepts in a culturally meaningful context.

